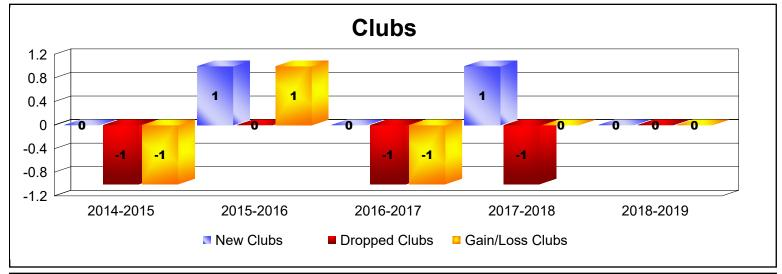
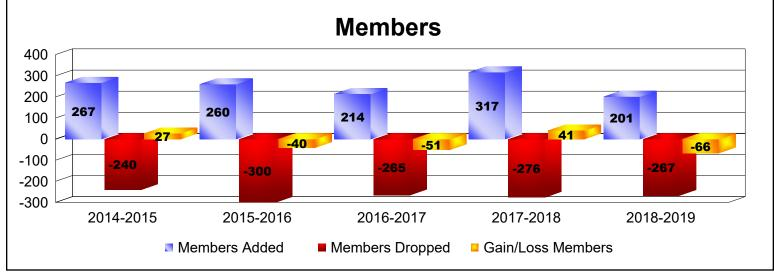
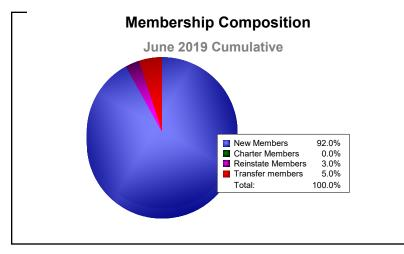
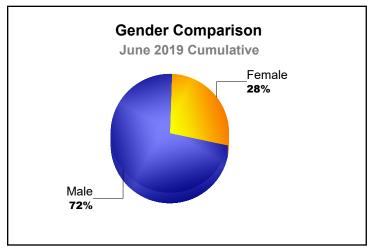
District 5M 8 As of June 2019 Cumulative

Year	New Clubs	Dropped Clubs	Gain/ Loss Clubs	New Members	Charter Members	Reinstate Members	Transfer Members	Total Member Added	Total Members Dropped	Gain/ Loss Members
2014-2015	0	-1	-1	247	6	10	4	267	-240	27
2015-2016	1	0	1	224	24	7	5	260	-300	-40
2016-2017	0	-1	-1	194	3	11	6	214	-265	-51
2017-2018	1	-1	0	265	25	10	17	317	-276	41
2018-2019	0	0	0	185	0	6	10	201	-267	-66
Average	0	-1	0	223	12	9	8	252	-270	-18









MBR0065 Page 1 of 1 10/23/2019 1:29:16PM